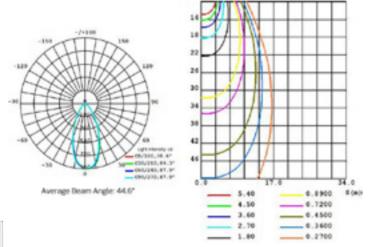


Mini Residential Multiple Light, Light Up Your Home!

Residential Multiples

Liteharbor Residential Multiple Downlight features a patent-pending mini LED spot. The high-end but economical design makes it affordable to any residential application, also have sleek look below the ceiling. Available in 1x1, 1x2, 1x3, 1x4 and 2x2 configurations.



Standard Configurations





Four-Light Square

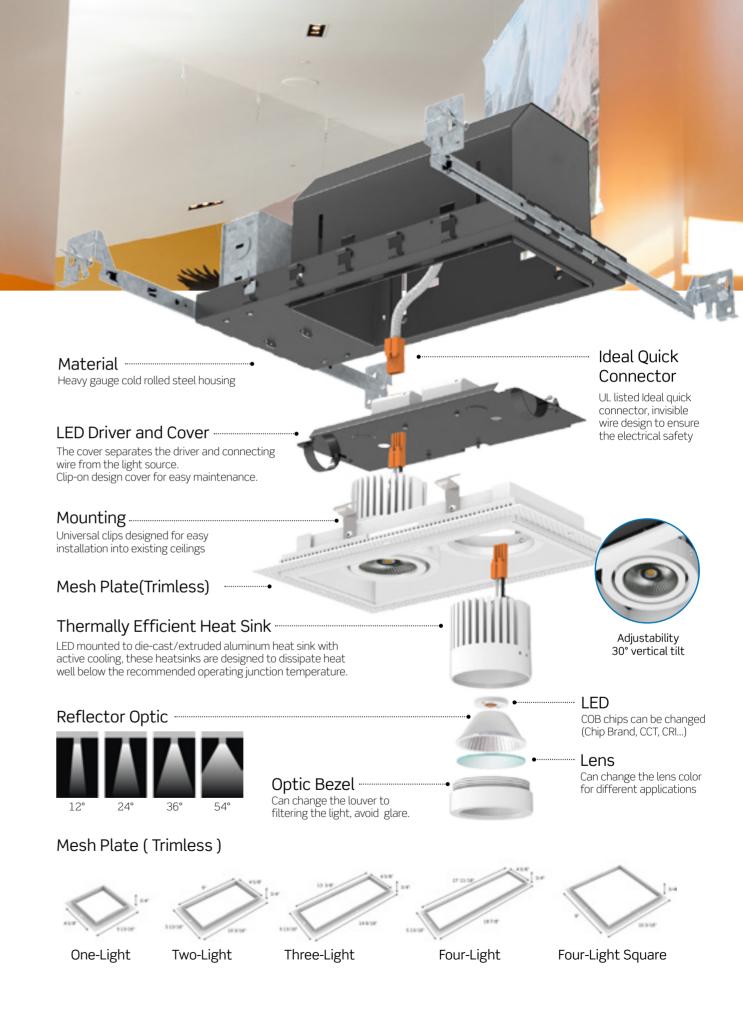
Why is the residential multiple so popular?

- -Economical reasonable lowest price
- -Mini size to save space and reduce cost
- -1/2/3/4 lights, trim/trimless, face/open trim, providing more options for your home
- -High-end sleek look, better to decorate your home
- -Different light sources for your choice
- Adjustable design to create more illuminating effect
- -Can replace the bulbs without removing the trim





All Liteharbor Multiples are offered with 5-Year limited warranty. A robust sleek design, state-of-the-art engineering and a rigorous testing regimen are all factors that make our products so reliable. All the recessed multiples are cETLus listed. They can be well sold in North America market.



н

RESIDENTIAL NEW CONSTRUCTION LED GU10 MULTIPLE DOWNLIGHT

G401X-E-GU10 Series

> G4011-E-GU10

RESIDENTIAL MULTIPLE DOWNLIGHT



> G4013-E-GU10





> G4014-E-GU10



DESCRIPTION

Mini LED Multiple Spots for remodeling and new construction applications for residential and commercial environments. The Multiple Spots are marketed as complete units including the housing and trim. Available as one, two, three and four-light configurations, each spot is individually adjustable and provides a 30-degree visual cutoff for glare control.

MOUNTING

Supplied with 4 ways hanger bar, adjustable from 24 1/2" to accommodate various joist construction and grid sizes. Hanger bars include a captive mounting "screw-nail" for easy installation. Can be accommodate a 1/2" to 1 1/4" ceiling thickness.

FEATURES

Individually adjustable luminaries Complete unit includes housing & trim All housings can be made into NON-IC or IC Rated (ETL listed for IC Rated) 30° vertical tilt.360° horizontal rotation

CONSTRUCTION

Die-cast aluminum heat sink painted black. Trim and housing are constructed of Gauge Steel.



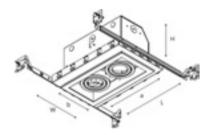








DIMENSIONS



1x2 SPOTS L: 10 9/16"xW: 6 1/4"xH: 5 1/16" Cut-Out(axb): 8 3/4" x 4 3/8"

L: 5 7/8"xW: 6 1/4"xH: 5 1/16" Cut-Out(axb): 4 3/4" x 4 3/4"

L: 14 1/2"xW: 6 1/4"xH: 5 1/16" Cut-Out(axb): 13 1/4" x 4 3/8"

L: 18 7/8"xW: 6 1/4"xH: 5 1/16"

Cut-Out(axb): 17 7/16" x 4 3/8"

2x2 SPOTS

L: 10 15/16"xW: 10 15/16"xH: 5 1/16" Cut-Out(axb): 8 3/4" x 8 3/4"

TRIM OPTION

Face Trim/Closed Trim

(((()))





120V





Special closed flanged design without seeing the body inside

ORDERING GUIDE / YOUR PRODUCT CODE



SERIES	TRIM TYPE	DIMMABLE	CCT	FINISH	EMERGENCY SYSTEM
O G4011-E-GU10	O Open Trim	O NON-Dimmable	O 2700K	O Black	O Without Emergency System
O G4012-E-GU10	O Face Trim/Closed Trim	O Dimmable	O 3000K	O White	O With Emergency System
O G4013-E-GU10			O 3500K		
O G4014-E-GU10	O Trimmed		O 4000K		
O G4014-E-S-GU10	O Trimless				

* Customized Also Available

LISTING / WARRANTY

ETL listed to US and Canadian standards for damp location W/Feed through. 5 Years Limited Warranty.







RESIDENTIAL NEW CONSTRUCTION LED COB MULTIPLE DOWNLIGHT



DESCRIPTION

Mini LED Multiple Spots for remodeling and new construction applications for residential and commercial environments. The Multiple Spots are marketed as complete units including the housing and trim. Available as one, two, three and four-light configurations, each spot is individually adjustable and provides a 30-degree visual cutoff for glare control.

MOUNTING

Supplied with 4 ways hanger bar, adjustable from 14½"-25" to accommodate various joist construction and grid sizes. Hanger bars include a captive mounting "screw-nail" for easy installation. Can be accommodate a 1/2" to 1 1/4" ceiling thickness.

FEATURES

Individually adjustable luminaries Complete unit includes housing & trim All housings can be made into NON-IC or IC Rated (ETL listed for IC Rated) 30° vertical tilt, 360° horizontal rotation

CONSTRUCTION

Die-cast aluminum heat sink painted black. Trim and housing are constructed of Gauge Steel.





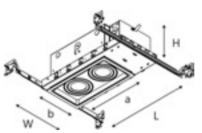








DIMENSIONS



1x2 SPOTS L: 13 3/16"xW: 6 1/4"xH: 5 1/8" Cut-Out(axb): 8 3/4" x 4 3/8"

L: 9 1/8"xW: 6 1/4"xH: 5 1/8" Cut-Out(axb): 4 3/4" x 4 3/4"

1x3 SPOTS L: 17 5/16"xW: 6 1/4"xH: 5 1/8" Cut-Out(axb): 13 1/4" x 4 3/8"

1x4 SPOTS L: 21 7/16"xW: 6 1/4"xH: 5 1/8" Cut-Out(axb): 17 7/16" x 4 3/8"

L: 10 15/16"xW: 10 15/16"xH: 5 1/8" Cut-Out(axb): 8 3/4" x 8 3/4"

TRIM OPTION







Universal hollow open flanged

Trimless Special closed flanged design without seeing the body inside

ORDERING GUIDE / YOUR PRODUCT CODE



SERIES	TRIM TYPE	DIMMABLE	CCT	FINISH	EMERGENCY SYSTEM
O G4011-E-COB	O Open Trim	O NON-Dimmable	O 2700K	O Black	O Without Emergency System
O G4012-E-COB	O Face Trim/Closed Trim	O Dimmable	O 3000K	O White	O With Emergency System
O G4013-E-COB	-		O 3500K		
O G4014-E-COB	O Trimmed		O 4000K		
O G4014-E-S-COB	O Trimless				

^{*} Customized Also Available

LISTING / WARRANTY









TRIM OR TRIMLESS REMODEL LED GU10 MULTIPLE DOWNLIGHT





















DESCRIPTION

Mini LED Multiple Spots for remodeling and new construction applications for residential and commercial environments. The Multiple Spots are marketed as complete units including the housing and trim. Available as one, two, three and four-light configurations, each spot is individually adjustable and provides a 30-degree visual cutoff for glare control.

FEATURES

Individually adjustable luminaries Complete unit includes housing & trim All housings can be made into NON-IC or IC Rated (ETL listed for IC Rated) 30° vertical tilt. 360° horizontal rotation

MOUNTING

Available in 12.7mm-38.1mm thick ceilings Fix the lamp by locking screw from below the ceiling When Installing or removing the fixture, it won't damage the ceilings

CONSTRUCTION

Trim and housing are constructed of Gauge Steel.





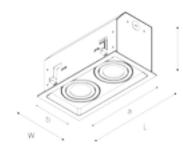


120V





DIMENSIONS



1x1 SPOTS

L: 5"xW: 5"xH: 5" Cut-Out(axb): 4 1/4" x 4 1/4"

1x2 SPOTS L: 95/16"xW: 5"xH: 5" Cut-Out(axb): 8 3/4" x 4 1/4"

1x3 SPOTS L: 13 3/4"xW: 5"xH: 5" Cut-Out(axb): 13" x 4 1/4"

1x4 SPOTS L: 17 7/8"xW: 5"xH: 5" Cut-Out(axb): 17 7/16" x 4 1/4"

TRIM OPTION

Open Trim



Universal hollow open flanged design





Special closed flanged design without seeing the body inside

ORDERING GUIDE / YOUR PRODUCT CODE



	SERIES	TRIM TY	PE .	DIMMABLE		CCT	FINISH	4	EMERGENCY SYSTEM
O G40)11-E-R-GU10	O Open Trim	0	NON-Dimmable	0	2700K	Black		Without Emergency System
O G40)12-E-R-GU10	O Face Trim/Clo	osed Trim O	Dimmable	0	3000K	White	(With Emergency System
O G40	13-E-R-GU10				0	3500K			
O G40)14-E-R-GU10				0	4000K			

^{*} Customized Also Available

LISTING / WARRANTY

ETL listed to US and Canadian standards for damp location W/Feed through. 5 Years Limited Warranty.







TRIM OR TRIMLESS REMODEL LED COB MULTIPLE DOWNLIGHT

DESCRIPTION

FEATURES

MOUNTING

CONSTRUCTION

Individually adjustable luminaries

Complete unit includes housing & trim

30° vertical tilt, 360° horizontal rotation

Available in 12.7mm-38.1mm thick ceilings

Die-cast aluminum heat sink painted white.

Trim and housing are constructed of Gauge Steel.

Fix the lamp by locking screw from below the ceiling



















Mini LED Multiple Spots for remodeling and new construction applications for

residential and commercial environments. The Multiple Spots are marketed

three and four-light configurations, each spot is individually adjustable and

All housings can be made into NON-IC or IC Rated (ETL listed for IC Rated)

When Installing or removing the fixture, it won't damage the ceilings

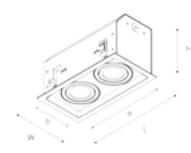
as complete units including the housing and trim. Available as one, two,

provides a 30-degree visual cutoff for glare control.





DIMENSIONS



1x1 SPOTS L: 5"xW: 5"xH: 5" Cut-Out(axb): 4 1/4" x 4 1/4"

1x2 SPOTS L: 95/16"xW: 5"xH: 5" Cut-Out(axb): 83/4" x 41/4"

1x3 SPOTS L: 13 3/4"xW: 5"xH: 5" Cut-Out(axb): 13" x 4 1/4"

1x4 SPOTS L: 17 7/8"xW: 5"xH: 5" Cut-Out(axb): 17 7/16" x 4 1/4"

TRIM OPTION



Universal hollow open flanged design

Face Trim/Closed Trim



Special closed flanged design without seeing the body inside

ORDERING GUIDE / YOUR PRODUCT CODE



SERIES	TRIM TYPE	DIMMABLE	ССТ	FINISH	EMERGENCY SYSTEM
O G4011-E-R-COB	O Open Trim	O NON-Dimmable	O 2700K	O Black	O Without Emergency System
O G4012-E-R-COB	O Face Trim/Closed Trim	O Dimmable	O 3000K	O White	O With Emergency System
O G4013-E-R-COB			O 3500K		
O G4014-E-R-COB			O 4000K		

^{*} Customized Also Available

LISTING / WARRANTY











RESIDENTIAL REMODEL LED GU10 MULTIPLE DOWNLIGHT

G401X-F-GU10 Series



DESCRIPTION

Mini LED Multiple Spots for remodeling and new construction applications for residential and commercial environments. The Multiple Spots are marketed as complete units including the housing and trim (trimless available). Available as one, two and three-light configurations, each spot is individually adjustable and provides a 30-degree visual cutoff for glare control.

FFATURES

Individually adjustable luminaries Complete unit includes housing & trim All housings can be made into NON-IC or IC Rated (ETL listed for IC Rated) 30° vertical tilt, 360° horizontal rotation

CONSTRUCTION

Die-cast aluminum heat sink painted black. Trim and housing are constructed of Gauge Steel.

Junction Box

Seven knockouts and four Romex (R) style wiring connectors provided for ease of installation. Rated for branch wiring.











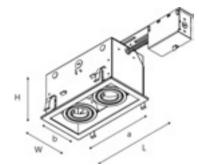




> G4012-F-GU10

> G4013-F-GU10

DIMENSIONS



1x1 SPOTS L: 12 3/16"xW: 5"xH: 5 1/16" Cut-Out(axb): 4 1/4" x 4 1/4"

L: 16 1/2"xW: 5"xH: 5 1/16" Cut-Out(axb): 8 3/4" x 4 1/4"

1x3 SPOTS

L: 19 15/16"xW: 5"xH: 5 1/16" Cut-Out(axb): 13" x 4 1/4"

TRIM OPTION



Universal hollow open flanged design

Face Trim/Closed Trim



Special closed flanged design without seeing the body inside

ORDERING GUIDE / YOUR PRODUCT CODE



	SERIES	TRIM TYPE	DIMMABLE	CCT	FINISH	EMERGENCY SYSTEM
0	G401 1-F-GU10	O Open Trim	O NON-Dimmable	O 2700K	O Black	O Without Emergency System
0	G401 2-F-GU10	O Face Trim/Closed Trim	O Dimmable	O 3000K	O White	O With Emergency System
0	G401 3-F-GU10			O 3500K		
				O 4000K		

^{*} Customized Also Available

LISTING / WARRANTY

ETL listed to US and Canadian standards for damp location W/Feed through. 5 Years Limited Warranty.







RESIDENTIAL REMODEL LED COB MULTIPLE DOWNLIGHT









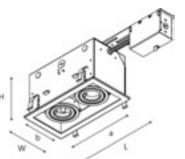
> G4012-F-COB







> G4011-F-COB



1x1 SPOTS L: 12 3/16"xW: 5"xH: 5 1/16" Cut-Out(axb): 4 1/4" x 4 1/4"

L: 16 1/2"xW: 5"xH: 5 1/16" Cut-Out(axb): 8 3/4" x 4 1/4"

1x3 SPOTS L: 19 15/16"xW: 5"xH: 5 1/16" Cut-Out(axb): 13" x 4 1/4"

DIMMABLE

O NON-Dimmable

O Dimmable

DESCRIPTION

Mini LED Multiple Spots for remodeling and new construction applications for residential and commercial environments. The Multiple Spots are marketed as complete units including the housing and trim (trimless available). Available as one, two and three-light configurations, each spot is individually adjustable and provides a 30-degree visual cutoff for glare control.

FEATURES

Individually adjustable luminaries Complete unit includes housing & trim All housings can be made into NON-IC or IC Rated (ETL listed for IC Rated) 30° vertical tilt, 360° horizontal rotation

CONSTRUCTION

Die-cast aluminum heat sink painted black. Trim and housing are constructed of Gauge Steel.

Junction Box

Seven knockouts and four Romex (R) style wiring connectors provided for ease of installation. Rated for branch wiring.











TRIM OPTION

Open Trim



Universal hollow open flanged design

Face Trim/Closed Trim



Special closed flanged design without seeing the body inside

ORDERING GUIDE / YOUR PRODUCT CODE

O Open Trim

TRIM TYPE

O Face Trim/Closed Trim



O 4000K

				V
CCT		FINISH		EMERGENCY SYSTEM
O 2700K	0	Black	0	Without Emergency System
O 3000K	0	White	0	With Emergency System
O 3500K				

SERIES

O G4011-F-COB

O G4012-F-COB

O G4013-F-COB

LISTING / WARRANTY

ETL listed to US and Canadian standards for damp location W/Feed through. 5 Years Limited Warranty.










🖴 f 🙎 💆 in 🔉 104 Liteharbor Lighting Technology Co.,Ltd. Liteharbor Harbor of Light! E-mail:info@liteharbor.com 105


^{*} Customized Also Available



COMMERCIAL MULTIPLES

The recessed multihead luminaires provides the designer with a wealth of accent and display illumination tools in one small box. Packed with features such as horizontal travel, trim or trimless installation, this is truly one of the most versatile recessed products in the architectural lighting industry.





Retractable Head

Can be fully recessed head that allow for higher aiming angles



Retractable



Customization

Die-cast aluminum heat sink painted white, black, silver or customized finish





Black Silver Customized



Rotation

Allow for vertical 90 degree rotation Allow for horizontal 368 degree rotation



vertical 90 degree rotation



horizontal 358 degree rotation

COMMERCIAL LED MULTIPLE DOWNLIGHT

G401X-A Series



SOMMERCIAL MULTIPLE DOWNLIGH





> G4014-A

DESCRIPTION

Easy installation and maintenance

All parts and components accessible from below the ceiling

Lamp holders are adjustable 360° horizontal and 30° vertical for spot lighting in multiple directions

Actual adjustment may vary depending on the lamp beam spread

LIGHT SOURCE & SOCKET	INPUT VOLT.	WATTAGE	COLOR TEMPERATURE	LIFE SPAN
LED COB		20W Max		
LED PAR20/ E26	120V	10W Max	2700-6000K	50000h
LED PAR30/E26	277V 120-277V	18W Max	2700-6000K	5000011
LED AR111/G53		33W Max		

FLANGED TRIM

Extruded trim frame includes torsion springs for convenient installations or removal from the housing

TRIMLESS

Optional mud frame available for trimless mounting d for

	The perforated mesh frame provided adheres to joint compound
	seamless and trimless mounting
ĺ	



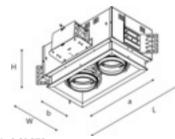








DIMENSIONS



1x2 SPOTS L: 19 1/2"xW: 12 3/16"xH: 7 9/16" Cut-Out(axb): 13 9/16" x 7 9/16"

L: 13 1/8"xW: 12 3/16"xH: 7 9/16" Cut-Out(axb): 7 9/16" x 7 9/16"

> G4013-A

1x3 SPOTS

L: 26 3/16"xW: 12 3/16"xH: 7 9/16" Cut-Out(axb): 20 1/2" x 7 9/16"

1x4 SPOTS

L: 31 7/16"xW: 12 3/16"xH: 7 9/16" Cut-Out(axb): 26 13/16" x 7 9/16"

L: 21"xW: 20 3/16"xH: 7 5/8" Cut-Out(axb): 147/16" x 147/16"

TRIM OPTION





Trimmed

Trimless

ORDERING GUIDE / YOUR PRODUCT CODE



SERIES	LIGHT SOURCE	TRIM TYPE	DIMMABLE	CCT	FINISH	EMERGENCY SYSTEM
O G4011-A	O LED COB	O Trimmed	O NON-Dimmable	O 2700K	O Black	O Without Emergency System
O G4012-A	O LED PAR20	O Trimless	O Dimmable	O 3000K	O White	O With Emergency System
O G4013-A	O LED PAR30			O 3500K		
O G4014-A	O LED AR111			O 4000K		
O G4014-A-S						

^{*} Customized Also Available

LISTING / WARRANTY

ETL listed to US and Canadian standards for damp location W/Feed through. 5 Years Limited Warranty.







COMMERCIAL LED COB MULTIPLE DOWNLIGHT

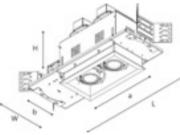








DIMENSIONS



1x2 SPOTS L: 21 1/8"xW: 8 9/16"xH: 8 11/16" Cut-Out(axb): 11 1/4" x 6 1/4"

L: 15 7/8"xW: 8 9/16"xH: 8 11/16" Cut-Out(axb): 6 1/4" x 6 1/4"

1x3 SPOTS

L: 26 1/4"xW: 8 9/16"xH: 8 11/16" Cut-Out(axb): 16 5/8" x 6 1/4"

L: 31 5/16"xW: 8 9/16"xH: 8 11/16" Cut-Out(axb): 21 3/4" x 6 1/4"

L: 21"xW: 13 3/4"xH: 8 11/16" Cut-Out(axb): 11 7/16" x 11 7/16"

DESCRIPTION

Easy installation and maintenance

All parts and components accessible from below the ceiling Lamp holders are adjustable 360° horizontal and 30° vertical for spot lighting

Actual adjustment may vary depending on the lamp beam spread

HOUSING

The inner trim is constructed of 22 GA steel Finish can be black, white or silver Special finish please confirm with factory Internal wire bundles and locked and covered with a glass sleeve Junction box can be accessible from below the ceiling with a plate

FLANGED TRIM

Extruded trim frame includes torsion springs for convenient installations or removal from the housing

MOUNTING FRAME

Can be accommodate a 1/2" to 1 1/4" ceiling thickness Channel bracket allow up to 5" vertical adjustable Universal mounting brackets included Compatible with C-channel, flat bar, and EMT C-channel are recommended for T-bar ceilings Bar hangers must be ordered separately













TRIM OPTION





Trimless

ORDERING GUIDE / YOUR PRODUCT CODE

SERIES		OPTIC		TRIM		DIMMABLE		CCT		FINISH		EMERGENCY SYSTEM
O G4011-B	0	12° Spot	0	Trimmed	0	NON-Dimmable	0	2700K	0	Black	0	Without Emergency System
O G4012-B	0	24° Narrow Flood	0	Trimless	0	Dimmable	0	3000K	0	White	0	With Emergency System
O G4013-B	0	36° Flood					0	3500K				
O G4014-B							0	4000K				
O G4014-B-S												

^{*} Customized Also Available

LISTING / WARRANTY










COMMERCIAL RGBW LED COB MULTIPLE DOWNLIGHT

G401X-C Series



TRIM OPTION





DESCRIPTION

RGBW state of the art down light

Compatible with 512 universal controllers in the market

The floating head permits trim adjustable of angles and direction of beam Imagine creating ANY COLOR your mood desires just by press of a button Regular lighting/ Reading mode/ Color changing/ Party mode
DMX 512 controller needed. Sold separately

APPLICATION

High end residence and Commercial applications Hotel

Casino Photo Studio Art gallery

Film studio Film set







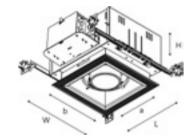




SINGLE COLOR SYSTEM



DIMENSIONS



1x2 SPOTS L: 15 7/16"xW: 12 3/16"xH: 7 9/16" Cut-Out(axb): 13 9/16" x 7 9/16"

L: 9"xW: 12 3/16"xH: 7 9/16" Cut-Out(axb): 7 9/16" x 7 9/16"

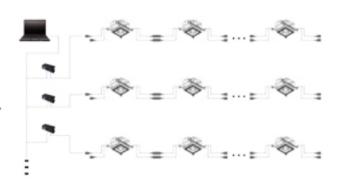
L: 21 7/8"xW: 12 3/16"xH: 5 1/16" Cut-Out(axb): 20 1/2" x 7 9/16"

L: 28 5/16 "xW: 12 3/16"xH: 7 9/16" Cut-Out(axb): 26 13/16" x 7 9/16"

2x2 SPOTS

L: 15 7/16"xW: 12 3/16"xH: 7 9/16" Cut-Out(axb): 13 9/16" x 13 9/16"

FULL COLOR SYSTEM



ORDERING GUIDE / YOUR PRODUCT CODE



SERIES	TYPE	TRIM	DIMMABLE	CCT	FINISH	EMERGENCY SYSTEM
O G4011-C	O RGB	O Trimmed	O NON-Dimmable	O 2700K	O Black	O Without Emergency System
O G4012-C	O RGBW	O Trimless	O Dimmable	O 3000K	O White	O With Emergency System
O G4013-C	O CW=5000K			O 3500K		
O G4014-C	O WW=2700K			O 4000K		
O G4014-C-S						


^{*} Customized Also Available


LISTING / WARRANTY

ETL listed to US and Canadian standards for damp location W/Feed through. 5 Years Limited Warranty.











COMMERCIAL RETRACTABLE LED COB MULTIPLE DOWNLIGHT



> G4014-D1 > G4014-D1-S

DIMENSIONS



1x2 SPOTS L: 21 1/8"xW: 8 9/16"xH: 7 11/16" Cut-Out(axb): 11 1/4" x 6 1/4"

L: 15 7/8"xW: 8 9/16"xH: 7 11/16" Cut-Out(axb): 6 1/4" x 6 1/4"

L: 26 1/4"xW: 8 9/16"xH: 7 11/16" Cut-Out(axb): 16 5/8" x 6 1/4"

L: 31 5/16"xW: 8 9/16"xH: 7 11/16" Cut-Out(axb): 21 3/4" x 6 1/4"

L: 21"xW: 8 9/16"xH: 7 11/16" Cut-Out(axb): 11 7/16" x 11 7/16"

DESCRIPTION

Pull LED Trim and Trimless Multiple Recessed Downlights Offered in 4 configurations: 1-light; 2-light; 3-light; and 4-light Can be fully recessed or semi recessed heads that allow for higher aiming

Allow for 30-degrees across, with a 45-degree tilt and a 360-plus degree rotation.

MOUNTING

Luminaire can accommodate up to 1" ceiling thickness. Luminaire is supplied with butterfly brackets to allow up-to 3" vertical

Compatible with C-channel, flat bar, wood joist bar and EMT. Bar hangers must be ordered separately.

C-channel is recommended for T-bar ceilings.

J-BOX

Seven knockouts and four Romex® style wiring connectors provided for ease of installation.

Rated for branch wiring.

CONSTRUCTION

Die-cast aluminum heat sink painted white, black, silver or customized finsh. Trim, housing and junction box are 20 gauge steel.

Frame and hanger bars are heavy gauge galvanized steel.












TRIM OPTION





Trimmed

Trimless

ORDERING GUIDE / YOUR PRODUCT CODE

SERIES		OPTIC		TRIM		DIMMABLE		CCT		FINISH		EMERGENCY SYSTEM
O G4011-D1	0	12° Spot	0	Trimmed	0	NON-Dimmable	0	2700K	C	Black	0	Without Emergency System
O G4012-D1	0	24° Narrow Flood	0	Trimless	0	Dimmable	0	3000K	C	White	0	With Emergency System
O G4013-D1	0	36° Flood					0	3500K				
O G4014-D1							0	4000K				
O G4014-D1-S												

^{*} Customized Also Available

LISTING / WARRANTY

ETL listed to US and Canadian standards for damp location W/Feed through. 5 Years Limited Warranty.







🚥 f 🖇 💟 in 🔉 www.liteharbor.com E-mail:info@liteharbor.com 111

WALL WASH LED MULTIPLE DOWNLIGHT





DESCRIPTION

Ideal for retail, hospitality, lobby, residential or commercial space Break the proportions and limits of spaces No unpleasant dark areas near the ceiling Enhance the objects on the wall Makes the room appear larger and more spacious It is ideal for creating a visually smooth, flat surface Also be ideal for creating a texted surface

FEATURES

Recessed mulitple downlight 4-Way hanger bar for ease installation Gauge steel housing Accommodate to 1/2" to 1 1/4" thick ceiling

PERFORMANCE ADVANTAGES

Break the proportions and limits of spaces No unpleasant dark areas near the ceiling Enhance the objects on the wall Makes the room appear larger and more spacious It is ideal for creating a visually smooth, flat surface Also be ideal for creating a texted surface



G4012-E-W

G4013-E-W

TRIM OPTION









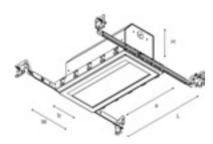




> G4013-E-W

> G4014-E-W

DIMENSIONS



Size: G4012-E-W L: 10 9/16"xW: 6 1/4"xH: 5 1/16" Cut-Out(axb): 8 3/4" x 4 3/8"

Size: G4013-E-W L: 14 1/2"xW: 6 1/4"xH: 5 1/16" Cut-Out(axb): 13 1/4" x 4 3/8"

Size: G4014-E-W L: 18 7/8"xW: 6 1/4"xH: 5 1/16" Cut-Out(axb): 17 7/16" x 4 3/8"

















ORDERING GUIDE / YOUR PRODUCT CODE



SERIES	DIMMABLE	CCT	FINISH	EMERGENCY SYSTEM
O G4012-E-W O G4013-E-W O G4014-E-W	O NON-DimmableO Dimmable	2700K3000K3500K4000K	O Black O White	O Without Emergency SystemO With Emergency System

^{*} Customized Also Available

A wide range, ideal for illuminating vertical walls in commercial and professional environments.


LISTING / WARRANTY

ETL listed to US and Canadian standards for damp location W/Feed through. 5 Years Limited Warranty.









This Product is the lighting embodiment of miniature, recessed LED solutions for residential and hospitality venues and boutiques. Available in a lot of shapes, frames, colors and accessories, as a straight or a symmetrical spot, or as general lighting, and it's combines choice with exclusive design and high-quality lighting technology.



2 TYPES OF TRIM



Trimmed



This Product is the lighting embodiment of miniature, recessed LED solutions for residential and hospitality venues and boutiques.

Available in a lot of shapes, frames, colors and accessories, as a straight or a symmetrical spot, or as general lighting, and it's combines choice with exclusive design and high-quality lighting

6 LED Module Option



Round In



Square In



Round Tapered



Square Tapered



Round Out





Square Out

Dual Positioning





First Position Second Position

- A lot of shapes, frames and colors, providing more options for you
- Available in 1, 2, 3, 4, 5, 6, 7, 8 lamps.
- Beam Angle: 12/24/36/60/90 Degrees

Colors Combinations







Option 1: White

Option 2: Black

Option 3: Brown

Trimless Linkable Lamps Options







Option 1: 1 Lamp

Option 2: 2 Lamps

Option 3: 3 Lamps





Option 4: 4 Lamps

Option 5: 6 Lamps(L-shaped) *(5/7/8 Lamps are also available)





All Liteharbor downlights are offered with 5-Year limited warranty. A robust sleek design, stateof-the-art engineering and a rigorous testing regimen are all factors that make our products so reliable. All the recessed multiples are cETLus listed. They can be well sold in North America market.

PRESSABLE TRIMMED OR TRIMLESS MINIATURE MULTIPLE LED RECESSED DOWNLIGHT



COMMERCIAL MULTIPLE DOWNLIGHT

XL-002-R Series







DIMENSIONS







> XL-002-R-3-TL

1x2 SPOTS

1x3 SPOTS





L: 3 45/64"xW: 3 45/64"xH: 2 23/64"

L: 5 25/64"xW: 3 45/64"xH: 2 23/64"

L: 7 3/32"xW: 3 45/64"xH: 2 23/64"

L: 8 25/32"xW: 3 45/64"xH: 2 23/64"



> XL-002-R-4-TL

DESCRIPTION

This Product is the lighting embodiment of miniature, recessed LED solutions for residential and hospitality venues and boutiques. Available in a lot of shapes, frames, colors and accessories, as a straight or a symmetrical spot, or as general lighting, and it's combines choice with exclusive design and high-quality lighting technology.

FEATURES

The choice combines exclusive design with high quality lighting technology. A lot of shapes, frames and colors, providing more options for you. Available in 1,2, 3, 4 lamps.

Beam Angle: 12/24/36/60/90 Degrees.

Life Rated for 50,000 hours at 70% lumen maintenance. Easy installation.

APPLICATIONS

Suitable for jewelry stores, boutiques, luxury goods stores, shopping malls and other places that require concentrated lighting and accent lighting.

COVER COLOR OPTION









Brown

* Customized is available

TRIM OPTION







Black

ORDERING GUIDE / YOUR PRODUCT CODE

SERIES/LUMEN	INPUT VOLTAGE	CCT	CRI	DIMMABLE	BEAM ANGLE	TRIM TYPE	FINISH
O XL-002-R-1	O AC 120V	O 2700K	O 80+	O Dimmable	O 12°	O Trimmed	O Black
O XL-002-R-2	O 277V	O 3000K	0 90+	O NON-Dimmable	O 24°	O Trimless	O White
O XL-002-R-3	O 120-277V	O 3500K			o 36°		O Brown
O XL-002-R-4		O 4000K			O 60°		
LED Downlight					0 90°		

^{*} Other special requirements please confirm with our factory

LISTING / WARRANTY

ETL listed to US and Canadian standards for damp location W/Feed through. 5 Years Limited Warranty.







PRESSABLE TRIMMED OR TRIMLESS MINIATURE MULTIPLE LED RECESSED DOWNLIGHT

XL-002-S Series



> XL-002-S-2-TL > XL-002-S-3-TL > XL-002-S-4-TL



DIMENSIONS







1x2 SPOTS

1x3 SPOTS

1x4 SPOTS



L: 3 45/64"xW: 3 45/64"xH: 2 23/64"

.: 5 25/64"xW: 3 45/64"xH: 2 23/64"

.: 7 3/32"xW: 3 45/64"xH: 2 23/64"

L: 8 25/32"xW: 3 45/64"xH: 2 23/64"







This Product is the lighting embodiment of miniature, recessed LED solutions for residential and hospitality venues and boutiques. Available in a lot of shapes, frames, colors and accessories, as a straight or a symmetrical spot, or as general lighting, and it's combines choice with exclusive design and high-quality lighting technology.

FEATURES

DESCRIPTION

The choice combines exclusive design with high quality lighting technology. A lot of shapes, frames and colors, providing more options for you. Available in 1,2, 3, 4 lamps.

Beam Angle: 12/24/36/60/90 Degrees.

Life Rated for 50,000 hours at 70% lumen maintenance. Easy installation.

APPLICATIONS

Suitable for jewelry stores, boutiques, luxury goods stores, shopping malls and other places that require concentrated lighting and accent lighting.

COVER COLOR OPTION





White * Customized is available

TRIM OPTION





Trimless

Trimmed

ORDERING GUIDE / YOUR PRODUCT CODE



SERIES/LUMEN	INPUT VOLTAGE	CCT	CRI	DIMMABLE	BEAM ANGLE	TRIM TYPE	FINISH
O XL-002-S-1 O XL-002-S-2 O XL-002-S-3 O XL-002-S-4	O AC 120V O 277V O 120-277V	2700K3000K3500K4000K	O 80+ O 90+	O DimmableO NON-Dimmable	0 12° 0 24° 0 36° 0 60°	O Trimmed O Trimless	O Black O White O Brown
LED Downlight					o 90°		

^{*} Other special requirements please confirm with our factory

LISTING / WARRANTY









PRESSABLE TRIMMED OR TRIMLESS MINIATURE LED RECESSED DOWNLIGHT



XL-003-R Series



DESCRIPTION

This Product is the lighting embodiment of miniature, recessed LED solutions for residential and hospitality venues and boutiques. Available in a lot of shapes, frames, colors and accessories, as a straight or a symmetrical spot, or as general lighting, and it's combines choice with exclusive design and high-quality lighting technology.

FEATURES

The choice combines exclusive design with high quality lighting technology. A lot of shapes, frames and colors, providing more options for you. Available in 1,2, 3, 4 lamps.

Beam Angle: 12/24/36/60/90 Degrees.

Life Rated for 50,000 hours at 70% lumen maintenance. Easy installation.

APPLICATIONS

Suitable for jewelry stores, boutiques, luxury goods stores, shopping malls and other places that require concentrated lighting and accent lighting.

COVER COLOR OPTION



480

600





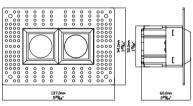


White

* Customized is available

DIMENSIONS

> XL-003-R-1-TL



2700k

4000k

> XL-003-R-2-TL

/90

1x1 SPOTS L: 3 45/64"xW: 3 45/64"xH: 2 23/64"

1x2 SPOTS .: 5 25/64"xW: 3 45/64"xH: 2 23/64"

> XL-003-R-3-TL

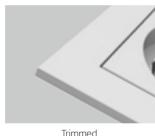
AC 120V

120-277 V

1x3 SPOTS L: 7 3/32"xW: 3 45/64"xH: 2 23/64"

L: 8 25/32"xW: 3 45/64"xH: 2 23/64"

TRIM OPTION





Trimless

ORDERING GUIDE / YOUR PRODUCT CODE



SERIES/LUMEN	INPUT VOLTAGE	CCT	CRI	DIMMABLE	BEAM ANGLE	TRIM TYPE	FINISH
O XL-003-R-1	O AC 120V	O 2700K	O 80+	O Dimmable	O 12°	O Trimmed	O Black
O XL-003-R-2	O 277V	O 3000K	0 90+	O NON-Dimmable	O 24°	O Trimless	O White
O XL-003-R-3	O 120-277V	O 3500K			O 36°		O Brown
O XL-003-R-4		O 4000K			O 60°		
LED Downlight					o 90°		

^{*} Other special requirements please confirm with our factory

LISTING / WARRANTY

ETL listed to US and Canadian standards for damp location W/Feed through. 5 Years Limited Warranty.







PRESSABLE TRIMMED OR TRIMLESS MINIATURE MULTIPLE LED RECESSED DOWNLIGHT





> XL-003-S-3-TL

AC 120 V

277 V

120-277 V

DESCRIPTION

This Product is the lighting embodiment of miniature, recessed LED solutions for residential and hospitality venues and boutiques. Available in a lot of shapes, frames, colors and accessories, as a straight or a symmetrical spot, or as general lighting, and it's combines choice with exclusive design and high-quality lighting technology.

FEATURES

The choice combines exclusive design with high quality lighting technology. A lot of shapes, frames and colors, providing more options for you. Available in 1,2, 3, 4 lamps.

Beam Angle: 12/24/36/60/90 Degrees.

Life Rated for 50,000 hours at 70% lumen maintenance. Easy installation.

APPLICATIONS

Suitable for jewelry stores, boutiques, luxury goods stores, shopping malls and other places that require concentrated lighting and accent lighting.

COVER COLOR OPTION





Black



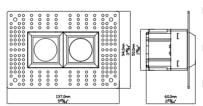
Brown

* Customized is available

White

DIMENSIONS

> XL-003-S-1-TL



2700k

4000k

> XL-003-S-2-TL

80/

/90

1x1 SPOTS L: 3 45/64"xW: 3 45/64"xH: 2 23/64"

> XL-003-S-4-TL

480


600

1x2 SPOTS .: 5 25/64"xW: 3 45/64"xH: 2 23/64"

1x3 SPOTS L: 7 3/32"xW: 3 45/64"xH: 2 23/64"

L: 8 25/32"xW: 3 45/64"xH: 2 23/64"

TRIM OPTION





Trimless

ORDERING GUIDE / YOUR PRODUCT CODE



SERIES/LUMEN	INPUT VOLTAGE	CCT	CRI	DIMMABLE	BEAM ANGLE	TRIM TYPE	FINISH
O XL-003-S-1	O AC 120V	O 2700K	O 80+	O Dimmable	O 12°	O Trimmed	O Black
O XL-003-S-2	O 277V	O 3000K	0 90+	O NON-Dimmable	O 24°	O Trimless	O White
O XL-003-S-3	O 120-277V	O 3500K			O 36°		O Brown
O XL-003-S-4		O 4000K			O 60°		
LED Downlight					o 90°		

^{*} Other special requirements please confirm with our factory

LISTING / WARRANTY











COMMERCIAL MULTIPLE DOWNLIGHT

PRESSABLE TRIMMED OR TRIMLESS MINIATURE MULTIPLE LED RECESSED DOWNLIGHT



XL-004-R Series



DESCRIPTION

This Product is the lighting embodiment of miniature, recessed LED solutions for residential and hospitality venues and boutiques. Available in a lot of shapes, frames, colors and accessories, as a straight or a symmetrical spot, or as general lighting, and it's combines choice with exclusive design and high-quality lighting technology.

FEATURES

The choice combines exclusive design with high quality lighting technology. A lot of shapes, frames and colors, providing more options for you. Available in 1,2, 3, 4 lamps.

Beam Angle: 12/24/36/60/90 Degrees.

Life Rated for 50,000 hours at 70% lumen maintenance. Easy installation.

APPLICATIONS

Suitable for jewelry stores, boutiques, luxury goods stores, shopping malls and other places that require concentrated lighting and accent lighting.

COVER COLOR OPTION





> XL-004-R-1-TL



> XL-004-R-2-TL









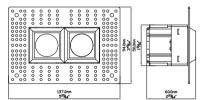




Black

* Customized is available

DIMENSIONS



1x1 SPOTS

L: 3 45/64"xW: 3 45/64"xH: 2 23/64"

1x2 SPOTS .: 5 25/64"xW: 3 45/64"xH: 2 23/64"


1x3 SPOTS

L: 7 3/32"xW: 3 45/64"xH: 2 23/64"

1x4 SPOTS

L: 8 25/32"xW: 3 45/64"xH: 2 23/64"

TRIM OPTION





Trimless

ORDERING GUIDE / YOUR PRODUCT CODE



SERIES/LUMEN	INPUT VOLTAGE	CCT	CRI	DIMMABLE	BEAM ANGLE	TRIM TYPE	FINISH
 XL-004-R-1 XL-004-R-2 XL-004-R-3 XL-004-R-4 LED Downlight 	O AC 120V O 277V O 120-277V	2700K3000K3500K4000K	O 80+ O 90+	O Dimmable O NON-Dimmable	0 12° 0 24° 0 36° 0 60°	O Trimmed O Trimless	O Black O White O Brown

^{*} Other special requirements please confirm with our factory

LISTING / WARRANTY

ETL listed to US and Canadian standards for damp location W/Feed through. 5 Years Limited Warranty.







PRESSABLE TRIMMED OR TRIMLESS MINIATURE MULTIPLE LED RECESSED DOWNLIGHT

XL-004-S Series



> XL-004-S-3-TL

AC 120V

277 V

120-277 V

DESCRIPTION

This Product is the lighting embodiment of miniature, recessed LED solutions for residential and hospitality venues and boutiques. Available in a lot of shapes, frames, colors and accessories, as a straight or a symmetrical spot, or as general lighting, and it's combines choice with exclusive design and high-quality lighting technology.

FEATURES

The choice combines exclusive design with high quality lighting technology. A lot of shapes, frames and colors, providing more options for you. Available in 1,2, 3, 4 lamps.

Beam Angle: 12/24/36/60/90 Degrees.

Life Rated for 50,000 hours at 70% lumen maintenance. Easy installation.

APPLICATIONS

Suitable for jewelry stores, boutiques, luxury goods stores, shopping malls and other places that require concentrated lighting and accent lighting.

COVER COLOR OPTION





Black

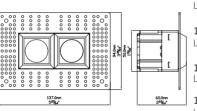


White

* Customized is available

DIMENSIONS

> XL-004-S-1-TL



> XL-004-S-2-TL

2700k

4000k

80

/90

1x1 SPOTS L: 3 45/64"xW: 3 45/64"xH: 2 23/64"

> XL-004-S-4-TL

480

600

lm/W


1x2 SPOTS : 5 25/64"xW: 3 45/64"xH: 2 23/64"

1x3 SPOTS L: 7 3/32"xW: 3 45/64"xH: 2 23/64"

1x4 SPOTS L: 8 25/32"xW: 3 45/64"xH: 2 23/64"

TRIM OPTION





ORDERING GUIDE / YOUR PRODUCT CODE



SERIES/LUMEN	INPUT VOLTAGE	CCT	CRI	DIMMABLE	BEAM ANGLE	TRIM TYPE	FINISH
O XL-004-S-1	O AC 120V	O 2700K	O 80+	O Dimmable	O 12°	O Trimmed	O Black
O XL-004-S-2	O 277V	O 3000K	0 90+	O NON-Dimmable	O 24°	O Trimless	O White
O XL-004-S-3	O 120-277V	o 3500K			O 36°		O Brown
O XL-004-S-4		O 4000K			O 60°		
LED Downlight					O 90°		

^{*} Other special requirements please confirm with our factory

LISTING / WARRANTY

ETL listed to US and Canadian standards for damp location W/Feed through. 5 Years Limited Warranty.







Liteharbor Lighting Technology Co.,Ltd. Liteharbor Harbor of Light! 🙃 f 8 💟 in 🖎 www.liteharbor.com E-mail:info@liteharbor.com 121

PRESSABLE TRIMLESS LINKABLE MINIATURE LED RECESSED DOWNLIGHTS SERIES

COMMERCIAL MULTIPLE DOWNLIGHT

TRIMLESS LNKABLE LED RECESSED DOWNLIGHTS SERIES















Voltage	AC 120V/277V/120~277V
Frequency	60 Hz
Watt	6W/Lamp
Lumen	480-600lm/Lamp
CRI	80+/90+
Beam Angle	12/24/36/60/90D
CCT	2700K-4000K
Material	Aluminum
Finish	White/Black/Brown

DESCRIPTION

This Product is the lighting embodiment of miniature, recessed LED solutions for residential and hospitality venues and boutiques. Available in a lot of shapes, frames, colors and accessories, as a straight or a symmetrical spot, or as general lighting, and it's combines choice with exclusive design and high-quality lighting technology.

FEATURES

The choice combines exclusive design with high quality lighting technology. A lot of shapes, frames and colors, providing more options for you. Available in 1, 2, 3, 4, 5, 6, 7, 8 lamps.

Beam Angle: 12/24/36/60/90 Degrees.

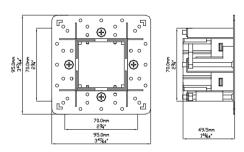
Life Rated for 50,000 hours at 70% lumen maintenance. Easy installation.

APPLICATIONS

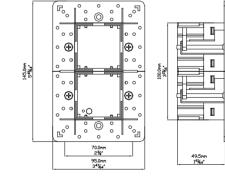
Suitable for jewelry stores, boutiques, luxury goods stores, shopping malls and other places that require concentrated lighting and accent lighting.

DIMENSIONS

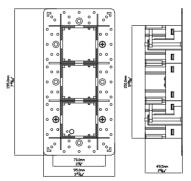
1 Lamp



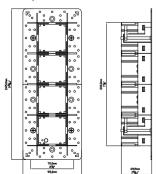
2 Lamps



3 Lamps

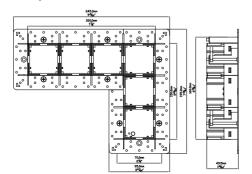


4 Lamps



Liteharbor Lighting Technology Co.,Ltd.

6 Lamps














PRESSABLE TRIMLESS MINIATURE MULTIPLE LED RECESSED DOWNLIGHT

LED MODULE OPTIONS













XL-002-R-1(Round Shape)

XL-002-S-1(Square Shape)

XL-003-R-1(Round Shape)

XL-004-R-1(Round Shape)

XL-003-S-1(Square Shape) XL-004-S-1(Square Shape)

WHOLE LAMP EFFECT





COLOR OPTIONS



Option 1: White





Option 3: Brown

LAMPS OPTIONS











Option 2: 2 Lamps

Option 3: 3 Lamps

Option 4: 4 Lamps

Option 5: 6 Lamps(L-shaped) *(5/7/8 Lamps are also available)

ORDERING GUIDE / YOUR PRODUCT CODE



SERIES	LAMP	INPUT VOLTAGE		CCT		CRI		DIMMABLE		FINISH		BEAM ANGLE
O XL-002-R-LK	O 1 Lamp	O AC 120V	0 2	2700K	0	80+	0	Dimmable	0	Black	С	12°
O XL-002-S-LK	O 2 Lamps	O 277V	0 3	3000K	0	90+	0	NON-Dimmable	0	White	С	24°
O XL-003-R-LK	O 3 Lamps	O 120-277V	0 3	3500K					0	Brown	С	36°
O XL-003-S-LK	O 4 Lamps		0 4	1000K							С	60°
O XL-004-R-LK	O 5 Lamps(L-shaped)										С	90°
O XL-004-S-LK	O 6 Lamps(L-shaped) O 7 Lamps(L-shaped)											

O 8 Lamps(L-shaped) * Other special requirements please confirm with our factory

LISTING / WARRANTY





